

Alberta

ANNUAL REPORT 2020-2021

Administered by CPSA, TPP Alberta is a partnership between the following member organizations:





















TPP Alberta: About the Program

TPP Alberta uses data to optimize safe patient care. Since 1986, we have monitored the use of prescription drugs prone to misuse.

TPP Alberta's mandate is to:

- Monitor prescribing, dispensing and utilization practices regarding TPP-targeted medications.
- Provide timely and relevant information on TPP-targeted medications to prescribers, dispensers, consumers, regulatory bodies, Member Organizations and stakeholders.
- Work with Member Organizations and stakeholders to enable system-level change, to ensure appropriate use of targeted medications.
- Ensure efficient and effective functioning of TPP Alberta.

TPP Alberta: 2020-2021 Highlights



TPP Medication List Changes

The TPP Alberta Steering Committee approved several medication list changes, including the following (please note the list below is not exhaustive of all changes):

Sublocade (injectable) and **Probuphine** (implant), longacting formulations of buprenorphine, were moved from Type 1 to Type 2 in February 2021. They are typically used for treatment of Opioid Use Disorders and are administered directly by a healthcare professional.

To do our part in supporting appropriate antibiotic use, TPP Alberta formally added **Antibiotics** to the Type 2 drug list in February 2021.

Prescription-status oral liquids containing codeine were moved from Type 2 to Type 1 TPP status in July 2020 to improve prescribing oversight and help address public safety concerns associated with non-medical/recreational use, diversion and prescription forgeries.

TPP Alberta: 2020-2021 Highlights

Program Evolution:

Communication

Resources and information were shared regularly with prescribers, dispensers and stakeholders through emails, newsletters and online resources.

Collaboration

Partnered with the Alberta College of Pharmacy to disseminate information on the exemptions to the Controlled Drugs and Substances Act (CDSA), allowing patients to receive uninterrupted care during the pandemic.

Contract Update for Secure Forms

RFP process resulted in a new negotiated contract with an estimated annualized savings of \$40,000 for TPP pad printing and distribution costs.

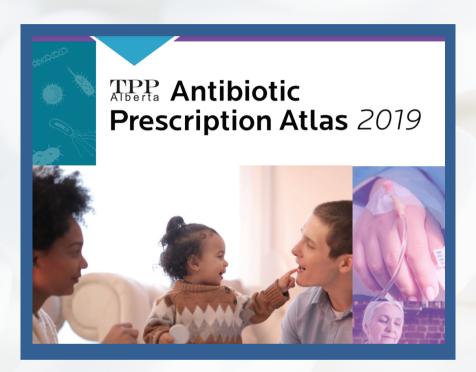
COVID-19 Impact

Due to limited ability to process mail and access records for manual data entry, infrastructure was revised and a new process rolled out to allow secure entry by staff members working remotely.

TPP staff members volunteered to process incoming mail and scan records at the office. Additional resources were required to catch up on the data-backlog created during the initial office closure.

COVID-19-specific guidance documents were developed and disseminated through online and other means of communications, including joint advice for prescribers/dispensers.

TPP Alberta: 2020-2021 Highlights



Data Utilization: TPP Annual Report

Released the latest TPP Annual Report, highlighting a comprehensive summary of program activities.

TPP Alberta Atlas:

Released the latest TPP Alberta Atlas (2019), highlighting provincial use of opioids and benzodiazepines monitored by TPP Alberta.

TPP Alberta Antibiotic Atlas:

Released the latest TPP Alberta Antibiotic Prescribing Atlas (2019), highlighting provincial use of antibiotics monitored by TPP Alberta.

TPP Alberta: Data Utilization

snapshot

Snapshot

MD & NP Snapshot: Prescribing Reports



Data Quality Intervention



Mentorship & Education

Personalized reports based on TPP data and focusing on evidence-informed thresholds were produced and disseminated by CPSA and CARNA quarterly to more than 9,000 physicians and over 350 nurses who prescribed opioids and benzodiazepine / Z-drugs.

An educationally-focused TPP initiative, the Data Quality Intervention provides guidance to pharmacies submitting data to PIN where an error is identified. A joint CPSA/ACP notification was sent to 56 pharmacies under DQI. TPP also provides facilitation to support correction of data errors, directly contributing to PIN Data Quality.

The Daily Oral Morphine
Equivalent (DOME) Program
identified prescribers who had
patients with very high OME
values and paired them with
an educational mentor.

TPP Antibiotic Atlas Trends

Prescriber Type	Prescriptions	Patients	Prescribers*	% Unkown Prescribers
Physician	2,075,026	1,212,235	12,272	3.3%
Dentist	284,604	219,526	_	97.1%
Pharmacist	124,462	107,465	4,006	0.2%
Nurse Practitioner	23,285	18,166	480	11.5%
Unknown	19,273	15,503	_	100.0%
Optometrist	3,385	2,982	-	96.1%
Dental Hygienist	314	272	_	99.4%
Dietician	109	100	-	100.0%

Patients by
Prescriber Type
2019

*Unknown Prescribers shows the percentage of prescriptions from prescribers who cannot be identified due to lack of use (or access to) unique prescriber identifiers.

Prescriptions by
Antibiotic per Year
2017-2019

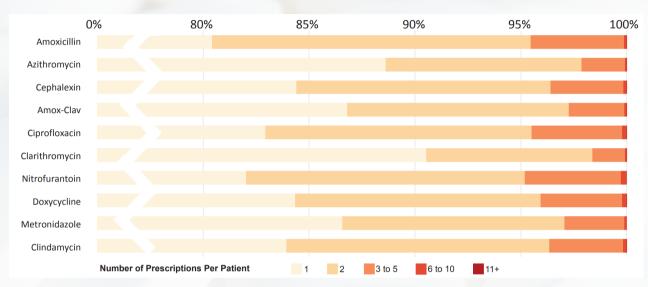
Antibiotic	2017	2018	2019	Trend 2017–2019	2019
Amoxicillin	686,312	668,543	692,063		
Azithromycin	255,195	265,497	291,382		
Cephalexin	236,491	240,437	244,664		
Amox-Clav	193,343	201,491	213,053		
Ciprofloxacin	174,244	166,048	153,619		
Nitrofurantoin	125,633	130,640	140,574		
Doxycycline	109,977	120,527	131,887		
Metronidazole	92,551	95,678	98,623		
Clarithromycin	129,815	108,421	95,313		
Clindamycin	86,318	83,964	80,751		

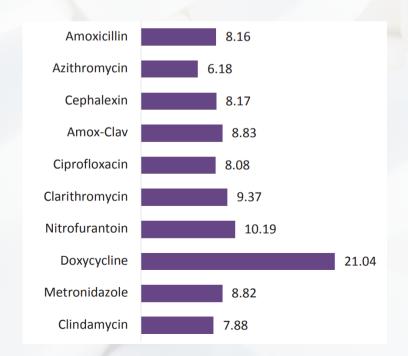
*Only the most commonly-prescribed antibiotics are shown, representing over 84% of all oral antibiotics dispensed.

TPP Antibiotics Atlas Trends



*8% or more patients were dispensed two or more prescriptions for the same antibiotic in a year.





Average Treatment

Days per Prescription

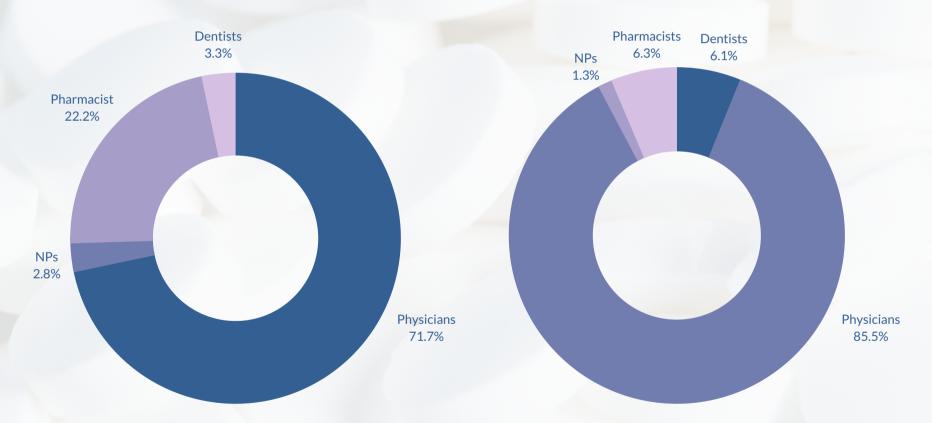
2019

*Treatment days per prescription of more than seven days was common for most antibiotics other than azithromycin.

TPP Alberta Atlas Prescribing

Opioid Prescribers 2019

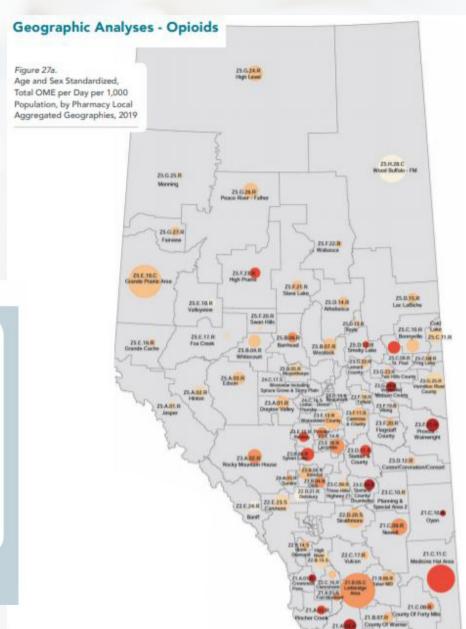
Opioid Prescriptions 2019



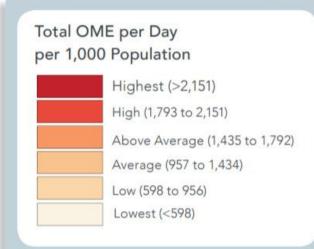
*Prescriptions sum does not match the summary value because only the four major prescriber types are shown. Other known prescriber types are associated with 245 prescriptions (Opticians 127, Dental Hygienists 71, Dieticians 46, and Podiatrists 1).

12,526 prescriptions have no prescriber type identified. Also, there are instances where no specified prescriber is identified within the shown groups; i.e., 2% of prescriptions by physicians, 1% by pharmacists, 96% by dentists and 5% by nurse practitioners have an unidentified prescriber. (Please note the previous 2019-2020 TPP Annual Report had a printing error and stated the prescriber breakdown data was from 2019, when it should have read 2018.)

TPP Alberta Atlas Trends - Opioids



Legend: Provincial and Urban Maps



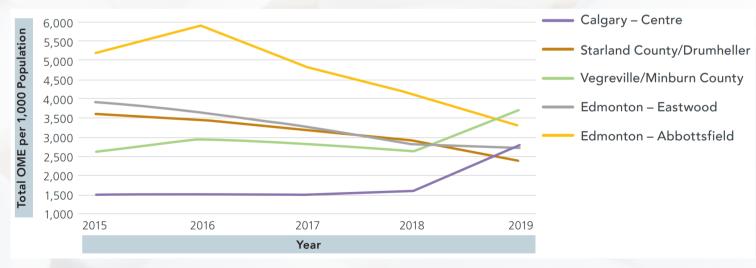
TPP Alberta Atlas Trends - Opioids

Year	Prescriptions	Patients	Prescribers	Pharmacies	Population	OME per day per 1000 Population	Patients per 1000 Population	Patients ≥90 OME per 1000 Population
2015	1,941,252	628,762	13,767	1,544	4,196,192	1,667	149.8	3.7
2016	2,031,450	654,616	14,789	1,583	4,252,720	1,637	153.9	3.7
2017	1,934,117	634,301	15,330	1,387	4,285,997	1,431	148.0	3.2
2018	1,769,768	597,055	15,215	1,476	4,306,822	1,260	138.6	2.8
2019	1,664,853	573,104	14,908	1,533	4,371,154	1,195	131.1	2.6
5 year trend								

Use of Prescription Opioids in Alberta

2015-2019

Five-Year Trends in Areas with Highest Rates of Total OME per Day 2015-2019

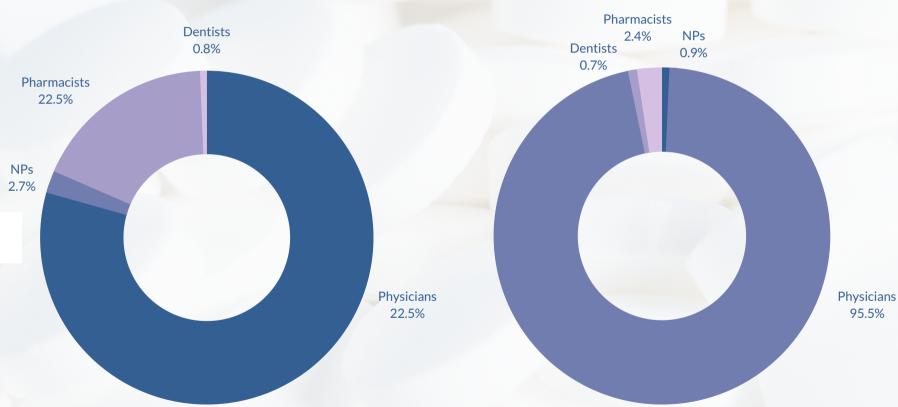


*Decreases in average OME rates/day are also being seen in areas of the province with high opioid prescribing.

TPP Alberta Atlas Prescribing

Benzodiazepine Prescribers 2019

Benzodiazepine Prescriptions 2019



Prescriptions sum does not match the summary value because only the four major prescriber types are shown. 104 prescriptions are associated with other known prescriber types (Opticians 78, Dieticians 17, Dental Hygienists 9).

5,879 prescriptions have no prescriber type identified. Within the four main prescriber types, specific prescribers are not identified for 1% of prescriptions by physicians, < 1% by pharmacists, 96% by dentists and 7% by nurse practitioners. (Please note the previous 2019-2020 TPP Annual Report had a printing error and stated the prescriber breakdown data was from 2019, when it should have read 2018.)

TPP Alberta Atlas Trends - Benzodiazepines

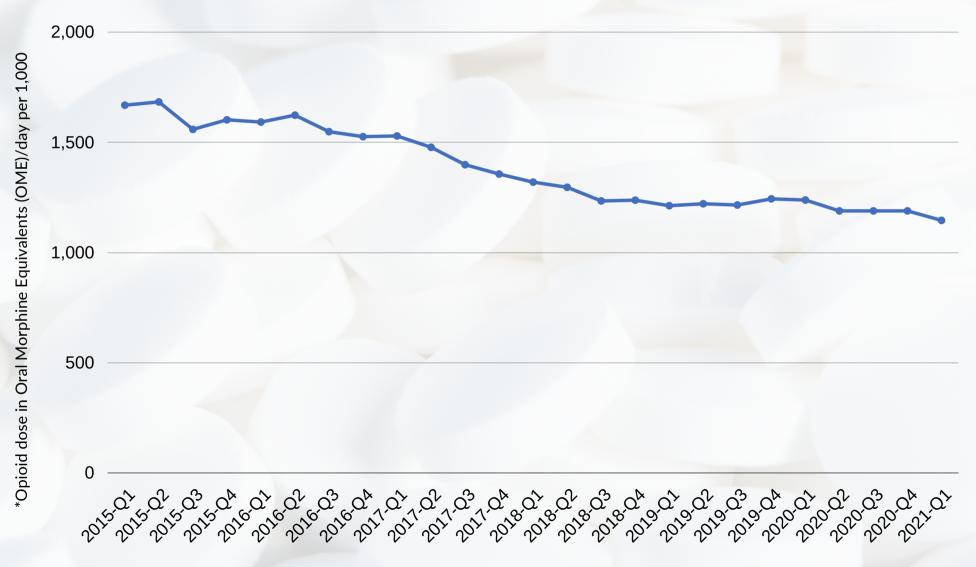
Use of Prescription
Benzodiazepines in
Alberta
2015-2019

Year	Prescriptions	Patients	Prescribers	Pharmacies	DDDs per 1000 Population	Patients per 1000 Population	Patients ≥ 2 DDDs	Patients ≥ 2 DDDs per 1000 Population
2015	1,220,487	373,641	12,033	1,345	41.6	89.0	15,186	3.6
2016	1,284,642	386,883	12,738	1,418	41.0	91.0	14,728	3.5
2017	1,204,418	369,828	13,151	1,385	36.6	86.3	12,257	2.9
2018	1,127,665	355,901	13,399	1,468	33.6	82.6	10,773	2.5
2019	1,057,581	343,277	13,379	1,530	30.8	78.5	9,825	2.2
5 year trend				~				

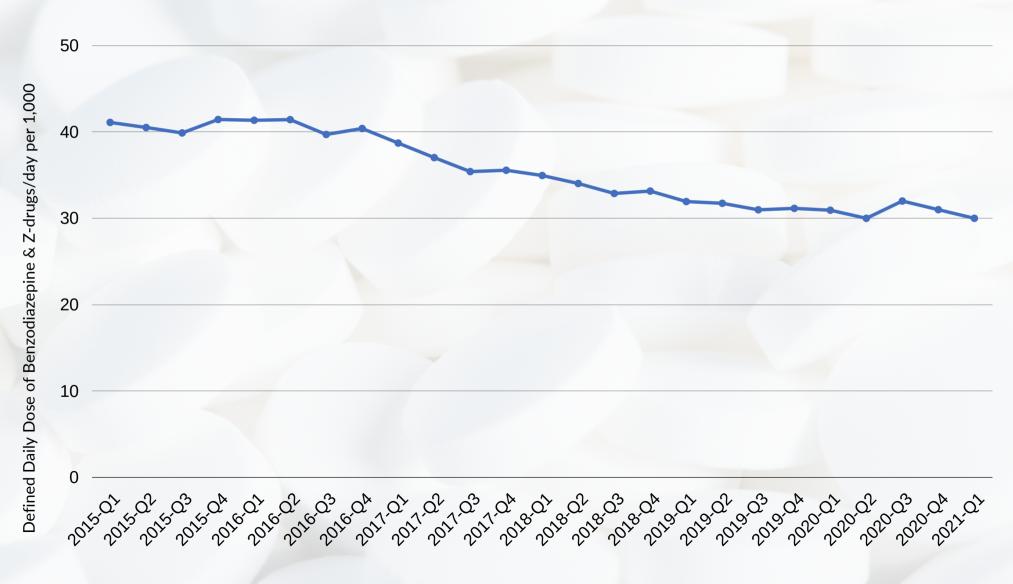


Five-Year Trends for
Five Areas with Highest
Rates of Elderly
Benzodiazepine Patients
2015-2019

* In addition to a general downward trend in benzodiazepine prescriptions and DDDs in the province, a decrease in the number of elderly patients receiving benzodiazepines is seen in the majority of areas with high prescribing rates.



TPP Alberta 2015-2021: Benzodiazepine & Z-drug Rates/1,000

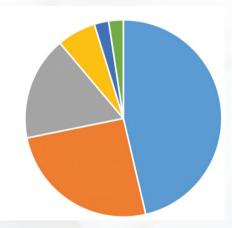


TPP Alberta Atlas Veterinarian Prescriptions

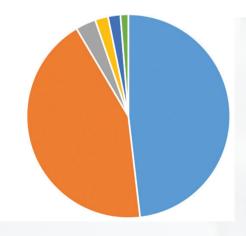
Veterinarian prescriptions for animal clients are monitored by TPP Alberta, as there is a potential for misuse by the human owners of the animal patients. Veterinarian prescriptions for animals were not included in the overall analyses of opioid & benzodiazepine utilization.

Opioid Prescriptions 2019

Main Ingredient	Prescriptions	
Tramadol	10,142	
Buprenorphine	5,574	
Hydrocodone	3,726	
Codeine	1,395	
Butorphanol	519	
Other ingredients	526	



Main Ingredient	Prescriptions	
Alprazolam	928	
Diazepam	835	
Clorazepate Dipotassium	62	
Lorazepam	40	
Midazolam	38	
Other ingredients	24	



Benzodiazepine Prescriptions 2019

TPP Alberta Grant Report: Financial Summary

GAMS Grant ID Grant-011405

UNAUDITED FINANCIAL REPORTING FOR GRANTS

MULTI-YEAR AGREEMENT

Report #1 YEAR 1 of 3

Date:

17-May-21

Grant Recipient: College of Physicians & Surgeons of Alberta
Description of Grant: TPP Alberta

Term of Agreement: 01-Apr-20 to 31-Mar-23 Financial Reporting for the Period: 01-Apr-20 to 31-Mar-21

Full Term of Agreement Current Fiscal Period: Agreement-To-Date Year-To-Date Budget Actuals Variance Budget Actuals Variance 12 months 12 months 12 months 12 months Revenue Contribution from Alberta Health 30,417.39 30,417.39 30,417.39 30,417.39 (Surplus) Contribution from Alberta Health 658,836.61 658,836.61 658,836,61 658,836.61 Government Grant - Investment Income 184.17 184 17 184.17 184.17 Grant - Other Sources 127,400.00 127,400.00 127,400.00 127,400.00 CPSA Contribution 175,614.00 175,867.00 175,614.00 175,867.00 253.00 253.00 **Total Revenue** 992,268,00 992,705,17 437.17 992,268,00 992.705.17 437.17 Expense General Program Expenditures Consulting 248,213.00 168,262.50 (79,950.50)248,213.00 168,262.50 (79,950.50)Legal 750 00 138 60 (611.40) 750 00 138 60 (611.40)Occupancy Costs 25,350.00 25,200.00 (150.00)25,350.00 25,200.00 (150.00)Operating Costs 60,252.00 60,224.00 60.252.00 60.224.00 (28.00)(28.00)Printing, Supplies & Courier 15,687.00 2,718.18 (12,968.82) 15,687.00 2,718.18 (12,968.82)Special printing 362,499.00 356.810.86 (5.688.14) 362,499,00 356.810.86 (5.688.14) Travel. Meals & Accommodation 613.354.14 712,751.00 613.354.14 (99,396.86) Sub-total 712,751.00 (99,396.86)

TPP Alberta Grant Report: Financial Summary Con't

Staffing Costs						
Salaries & Benefits	275,723.00	231,089.38	(44,633.62)	275,723.00	231,089.38	(44,633.6
Professional Development	3,670.00	419.83	(3,250.17)	3,670.00	419.83	(3,250.1
Sub-total	279,393.00	231,509.21	(47,883.79)	279,393.00	231,509.21	(47,883.7
Committee Expenses						
Telephone & Fax	124.00	-	(124.00)	124.00	-	(124.0
Sub-total	124.00	-	(124.00)	124.00	-	124.0
Total Expenses	992,268.00	844,863.35	(147,404.65)	992,268.00	844,863.35	(147,404.6
lus a D. C. ita		447.044.00	447.044.00		447.044.00	447.044
urplus < Deficit >	-	147,841.82	147,841.82	-	147,841.82	147,841.8
	_					
novnondod Eundina						
nexpended Funding	Opening Balance: 1	Prior Vaar's < Nafio	sit>	Vear 1		
_	Opening Balance: 1			Year 1	March 2021)	147 841
Attached Request(s) for	Opening Balance: F Add (Subract) Curre			Year 1 12 months (April 2020	- March 2021)	- 147,841.
Attached Request(s) for Retention of Unexpended Funding Form	Add (Subract) Curre	ent Surplus/ (Defici	it):	12 months (April 2020	•	- 147,841.
Attached Request(s) for	Add (Subract) Curre Less: Approved Re	ent Surplus/ (Defici quest(s) for Reten	it):	12 months (April 2020 d Funding (FINAL YEA	•	•
Attached Request(s) for Retention of Unexpended Funding Form	Add (Subract) Curre Less: Approved Re	ent Surplus/ (Defici	it):	12 months (April 2020	•	•
Attached Request(s) for Retention of Unexpended Funding Form (FINAL YEAR ONLY)	Add (Subract) Curre Less: Approved Re	ent Surplus/ (Defici quest(s) for Reten <deficit></deficit>	it):	12 months (April 2020 d Funding (FINAL YEA	•	•
Attached Request(s) for Retention of Unexpended Funding Form (FINAL YEAR ONLY)	Add (Subract) Curre Less: Approved Re	ent Surplus/ (Defici quest(s) for Reten <deficit></deficit>	it): ition of Unexpende	12 months (April 2020 d Funding (FINAL YEA	AR ONLY) _	147,841.8
Attached Request(s) for Retention of Unexpended Funding Form (FINAL YEAR ONLY)	Add (Subract) Curre Less: Approved Re Closing Balance:	ent Surplus/ (Defici quest(s) for Reten <deficit> F</deficit>	it): ition of Unexpende Program Contact:	12 months (April 2020 d Funding (FINAL YEA	AR ONLY)	147,841.8
Attached Request(s) for Retention of Unexpended Funding Form (FINAL YEAR ONLY) inance Contact: Josh Eberhart Name	Add (Subract) Curre Less: Approved Re Closing Balance: 780-401-0987	ent Surplus/ (Defici quest(s) for Reten <deficit> F</deficit>	it): ition of Unexpende Program Contact:	12 months (April 2020 d Funding (FINAL YEA	AR ONLY)(147,841.6 780) 969-4946
Attached Request(s) for Retention of Unexpended Funding Form (FINAL YEAR ONLY) inance Contact: Josh Eberhart Name inance Approval:	Add (Subract) Curre Less: Approved Re Closing Balance: 780-401-0987	ent Surplus/ (Defici quest(s) for Reten <deficit> F E N</deficit>	it): ition of Unexpende Program Contact: Ed Jess lame	12 months (April 2020 d Funding (FINAL YEA 31-Mar-21	(Digitally signer ON-Co-lan, do outlesses, cn-	147,841.8 (780) 969-4946 Phone #
Retention of Unexpended Funding Form (FINAL YEAR ONLY) inance Contact: Josh Eberhart	Add (Subract) Curre Less: Approved Re Closing Balance: 780-401-0987 Phone #	ent Surplus/ (Defici quest(s) for Reten <deficit> F E N</deficit>	it): ition of Unexpende Program Contact:	12 months (April 2020 d Funding (FINAL YEA 31-Mar-21	(Digitally signer ON-Co-lan, do outlesses, cn-	d by Tracy Simons -cpsa, ou-CPSA,

TPP Alberta: Resources

TPP Alberta Website (cpsa.ca/tpp)
TPP Alberta Medication List
TPP Alberta Guide
2019 TPP Alberta Atlas
2019 TPP Alberta Antibiotic Atlas

